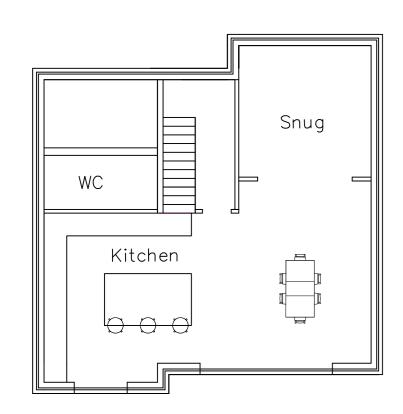
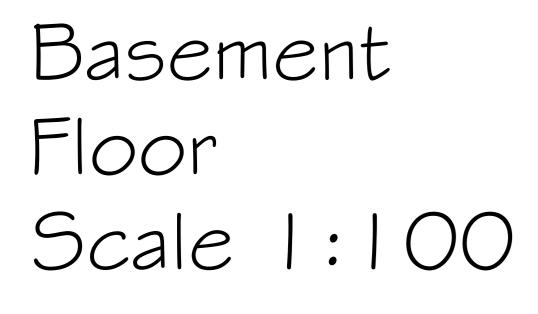
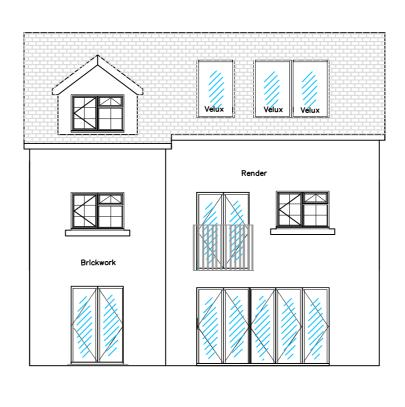


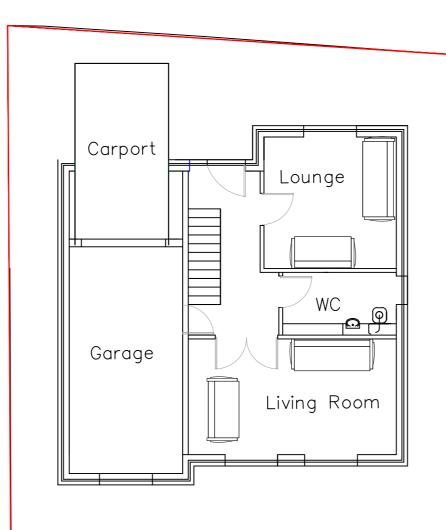
West Facing Side Elevation Scale 1:100





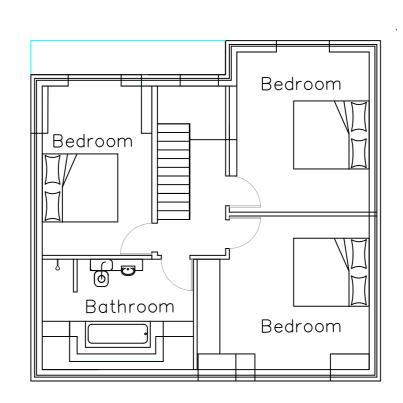






Ground Floor Scale 1:100

Rear Elevation Scale 1:100





First Floor Scale 1:100

DRAWING STATUS:	PLANNI	NG	
CONSTANT:			
CLIENT:			
	Mr A Jen	kıns	
PROJECT: Land to	o Rear 15 S	dıngs Terrace) /
TITLE: Propo	sed Plans ar	id Elevations	
scale © size: As Shown	CHECKED:	APPROVED:	
CAD FLE:	DESIGN/DRAWN:	DATE:	
DRAWING No:		REV	